ADVANCED EV3 PROGRAMMING LESSON



Proportional Control with the Sound Sensor

By Sanjay and Arvind Seshan



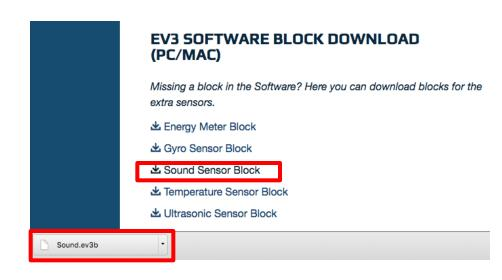
Lesson Objectives

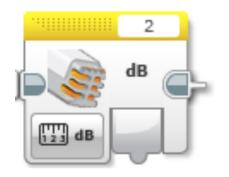
1. Learn to use the Sound Sensor with proportional control

Pre-requisites: Proportional Control, Sound Sensor, Data wires, Loops

Downloading the Sound Block

- The Sound Block is available for download on the LEGO.com site:
 - http://www.lego.com/enus/mindstorms/download
 s
- Download the block using the Importing Additional Blocks Lesson in Beginner

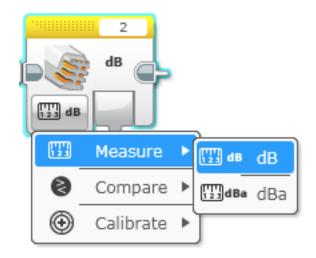






Sound Sensor: Measure Mode

- Measure Mode
 - dB
 - Sound level, scaled to a percentage
 - dBa
 - Sound level, adjusted to approximate human ear sensitivity, and then scaled to a percentage



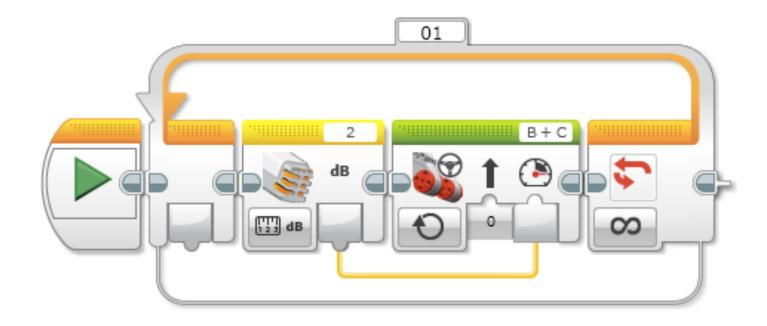
Source: EV3 Help Menu

Sound Sensor Challenge

- In the Sound Sensor lesson in Beginner, the challenge was to write a "Celebration" program where the robot moves faster or slower depending on how loud the sound is
- For this challenge, we will improve this code by using proportional control

- Hint
 - The Sound Sensor Block in Measure Mode will be used
 - You can use dB or dBa for this challenge

Challenge Solution



Credits

- This tutorial was created by Sanjay Seshan and Arvind
- More lessons are available at www.ev3lessons.com



This work is licensed under a <u>Creative Commons Attribution-NonCommercial-ShareAlike 4.0 International License</u>.